www.igeterns.com

UNIVERSITY OF CAMBRIDGE INTERNATIONAL EXAMINATIONS

International General Certificate of Secondary Education

MARK SCHEME for the May/June 2012 question paper for the guidance of teachers

0525 GERMAN (FOREIGN LANGUAGE)

0525/41

Paper 4 (Continuous Writing), maximum raw mark 50

This mark scheme is published as an aid to teachers and candidates, to indicate the requirements of the examination. It shows the basis on which Examiners were instructed to award marks. It does not indicate the details of the discussions that took place at an Examiners' meeting before marking began, which would have considered the acceptability of alternative answers.

Mark schemes must be read in conjunction with the question papers and the report on the examination.

• Cambridge will not enter into discussions or correspondence in connection with these mark schemes.

Cambridge is publishing the mark schemes for the May/June 2012 question papers for most IGCSE, GCE Advanced Level and Advanced Subsidiary Level syllabuses and some Ordinary Level syllabuses.



Page 2	Mark Scheme: Teachers' version	Syllabus	Paper
	IGCSE – May/June 2012	0525	41

Total marks for paper: 50

25 marks per question. Each question is marked over a maximum of 140 words.

1 Communication: 5 marks

Put a stroke for each of the 5 relevant points.

Record 0 for a failure to score a point.

The Communication points should be lettered. Put a1, b1, c0 etc as appropriate in the right hand margin (For examiner's use)

2 Language: 15 marks

Examiners are required to award ticks beside each Marking Unit which is substantially correct. Errors are not to be indicated. The total number of ticks should be recorded at the foot of the page and converted to a mark out of 15 using the Conversion table at the end of the mark scheme.

3 General Impression: 5 marks

The pro rata mark based on the Language mark should serve as the first guide. This mark should be adjusted up or down by one mark where this is justified by positive qualities, such as unusually good vocabulary or ambitious use of language, or by negative qualities, such as excessive repetition.

- 0–1 Does not rise above the requirements for the Directed Writing Task in Paper 2.
- 2 Fairly good use of idiom, vocabulary, structures and appropriate tenses.
- 3 Good use of the above.
- 4 Very good use of the above.
- 5 Excellent use of the above.

Recording of marks

Marks should be recorded at the end of the answer as follows:

```
Communication + Language + General Impression = Total
e.g. 4/5 + 10/15 + 3/5 = 17/25
```

Enter each of the two marks on the front of the Script and record the total out of 50.

Please ensure that these marks are checked carefully, especially the conversion of ticks to marks for Language.

Page 3	Mark Scheme: Teachers' version	Syllabus	Paper
	IGCSE – May/June 2012	0525	41

Counting words

- (a) In letters ignore any address or date. Ignore also any title which the candidate has invented. No marks may be gained for the above.
- **(b)** Count up to exactly 140 words. Put a | after the 140th word.
- (c) Our definition of a word is a group of letters surrounded by a space. A group of letters containing a hyphen is regarded as one word.

Fuβball-Weltmeisterschaft; 99-prozentig = one word die Frau = two words

(d) All numbers count as one word, whether written as figures or as words.

21 = one word einundzwanzig = one word

- (e) Proper nouns count as one word, e.g. Neuseeland, Vereinigten Staaten, Rheinland-Pfalz, Helmut Kohl, Südafrika, New York.
- (f) In letters count a maximum of 2 words only for the addressee as in Lieber Herr Anders.
- (g) Bracket and exclude from the word count any letter etiquette in Questions 1(a) or 2 when a letter is not asked for.

Repetition of material printed in the rubric

Sections of the rubric which might score no marks for **Language** are discussed at the Examiners' Coordination Meeting.

For June 2012 the following list of words lifted **unchanged** from the rubric would not be rewarded with language ticks, even if misspelled:

Question 1(a)

REFUSE über das Thema Schule/seit einem Monat

REFUSE in dieser neuen Schule/in der neuen Schule/eine neue Schule

REFUSE (normalerweise) in den Pausen

REFUSE in der Zukunft

Question 1(b)

REFUSE (vor kurzem) auf Urlaub in Deutschland

REFUSE für den Urlaub

REFUSE am besten (with bullet point b)

REFUSE zu Hause

REFUSE (für) die kommenden Sommerferien

REFUSE im Sommer

Page 4	Mark Scheme: Teachers' version	Syllabus	Paper
	IGCSE – May/June 2012	0525	41

Question 2

REFUSE eines Abends

REFUSE (ist) (plötzlich) eine berühmte Persönlichkeit, die berühmte Persönlichkeit (ins Restaurant) (gekommen)

Page 5	Mark Scheme: Teachers' version	Syllabus	Paper
	IGCSE – May/June 2012	0525	41

MARKS FOR RELEVANT COMMUNICATION

General principles

- (a) A Communication Mark may only score if it occurs in the first 140 words.
- **(b)** Do not award **Communication Marks** when the required elements are expressed in inappropriate time frames:
 - e.g. Letztes Jahr reise ich nach Deutschland = 0 for Communication.

However a Present Tense is perfectly acceptable where a Future context is clearly indicated:

- e.g. Nächstes Jahr reise ich nach Deutschland = 1 for Communication.
- **(c)** Any genuine attempt to convey a tense should be awarded for **Communication** purposes.
 - e.g. *Ich gewesen im Urlaub* = 1 for Communication
- (d) Accept for **Communication** the use of any past tenses when a past is required, even when a different past tense would normally be used. Allow Perfect, Imperfect or Pluperfect.
- (e) The historic present is not normally accepted (for Communication or Language).
- (f) If the Mark Scheme requires two 'reactions' in Question 2 and they are expressed as a list, e.g. *Ich war traurig und müde* or *Es war interessant und lustig*, award one Communication mark only. (A verb has to be used each time a Communication mark is awarded, e.g. *Ich war traurig* [...] *Ich war müde*, award two Communication marks.)

Page 6	Mark Scheme: Teachers' version	Syllabus	Paper
	IGCSE – May/June 2012	0525	41

Question 1 (a)

(a) Describe what you did on your first day at school

[1]

Accept any sentence which includes an appropriate activity expressed in the Past Tense.

(b) Explain what your favourite subject is and why

[1]

Accept: Mein Lieblingsfach ist ... + reason why/or use of adjective/description giving reason.

Also accept any sentence expressing a like/preference of a subject, e.g. *Ich mag* ... (no need to insist on favourite) + reason why/or use of adjective/description giving reason.

(c) Say what you usually do during break time

[1]

Accept the use of any verb in the Present Tense which gives a (sensible) break time activity.

(d) Say how you find the teachers in your new school

[1]

Accept any sentence expressing like/dislike/preference of a teacher/teachers.

Also accept any sentence giving a characteristic (not appearance) of a teacher/teachers.

(e) Explain what you want to do in the future, after leaving school

[1]

Allow attempt of ich möchte/ich will/ich werde ... + infinitive for Future time frame.

Also accept the use of the Present Tense with a Future time phrase (e.g. *In der Zukunft gehe ich auf die Universität in Deutschland*) to indicate Future time frame.

Question 1 (b)

(a) Thank your friend for the holiday

[1]

Accept any sentence expressing thanks for the holiday

(b) Say what you liked best in Germany and why

[1]

Accept any like/preference (no need to insist on best) +reason why (this could be the use of adjective/description giving reason)

NB: For this communication point to be awarded, there must be evidence of an attempt at the Past Tense. The reason can be given in the Present Tense (e.g. *Ich mag* ... / ... *ist*).

Page 7	Mark Scheme: Teachers' version	Syllabus	Paper
	IGCSE – May/June 2012	0525	41

(c) Say what you have done since you came back home

[1]

Accept the use of any verb in the Present or Past Tense which gives a (sensible) activity

(d) Describe your plans for the Summer holidays to come

[1]

Allow use of ich möchte/ich will/ich werde ... + infinitive for Future time frame.

Also accept the use of the Present Tense with a Future time phrase (e.g. *Im Sommer fahre ich nach Spanien*) to indicate Future time frame.

(e) Ask your friend what he/she wants to do in the Summer

[1]

Accept any QUESTION which the candidate asks with regard to what the friend would like to do in the Summer. Accept a direct question e.g.: Was möchtest du im Sommer machen? Also accept any invitation/suggestion for a Summer activity, so long as it is expressed as a QUESTION and in a Future time frame e.g. Möchtest du im Sommer mit uns auf Urlaub fahren? etc.

Allow use of *Was möchtest du ...?/Was willst du ...?/Was wirst du ...?* + Infinitive for Future time frame.

Also accept the use of the Present Tense with a Future time phrase (e.g. *Was machst du im Sommer?*) to indicate Future time frame.

[Total: 5]

QUESTION 2

Candidates are awarded 1 mark, up to a maximum of 5 marks, for each **COMMUNICATION** point relevant to the development of the storyline in an appropriate tense.

The story should be told mainly in the Past Tense, as clearly indicated by the rubric. The historic present is not normally accepted. Of course any sentence which clearly relates to the present or the future should be credited appropriately.

NB: **BOTH** Communication points must be covered in order to gain all 5 Communication marks. If one of the 2 points is not covered, then the maximum number of Communication Marks available is 4.

Page 8	Mark Scheme: Teachers' version	Syllabus	Paper
	IGCSE – May/June 2012	0525	41

Question 2:

One evening, when you were in a restaurant with your family, suddenly a celebrity entered the restaurant. Describe:

(a) How you reacted when you saw the famous person (minimum of 1 Communication mark, maximum of 4 Communication marks)

Accept emotions/reactions and award a Communication mark for each new emotion/reaction given.

(b) What happened afterwards (minimum of 1 Communication mark, maximum of 4 Communication marks)

Communication Marks are awarded for each statement given in the Past Tense. Any 4 events can be awarded. NB: they do NOT have to be specific activities which the candidate did. Marks can also be given for the description of relevant events/information which allows the story to unfold/develop.

[Total: 5]

Page 9	Mark Scheme: Teachers' version	Syllabus	Paper
	IGCSE – May/June 2012	0525	41

LANGUAGE MARKS

General Comments

This positive marking scheme is intended to reward both accuracy and ambition. No marks are deducted for errors.

Marking Units

A tick is awarded for a correct Marking Unit of which each element is correct. The tick is recorded over the scoring word

e.g. mein Freund

A Marking unit may consist of the correct use of any of the following items:

- noun + article/possessive, demonstrative adjective
- (subject pronoun) + verb
- infinitive (construction)
- adjective
- preposition
- pronouns (other than subject pronouns) including reflexives and interrogatives
- all adverbs (except sehr and gut)
- all conjunctions (except *und* and *aber*)

NB: Extra marks are available for the use of plurals, negative expressions, correct word order, etc as per the details in this markscheme.

Spelling and Punctuation

Accept old as well as new German spelling.

Spelling must be correct in order to gain Language marks **EXCEPT**:

Inaccuracies in the use of umlauts are tolerated so long as the meaning is still clear.

e.g. Fruhstuck = 1 tick; der Rücksack = 1 tick; mörgen = 1 tick;

Where ambiguity is created, the tick cannot be allowed.

e.g. mochte instead of möchte, wurde instead of würde, hatte instead of hätte

(And NB: For a plural noun to be awarded 2 ticks for correct plural spelling, the umlaut must be included, if this is required, e.g. die Äpfel, see p10)

However, please be aware that if umlauts are persistently omitted then this will have an effect on the mark for Impression.

- Inaccuracies in the use of Compounds and Hyphens are ignored
 - e.g. der Super Markt instead of der Supermarkt = 1 tick

Page 10	Mark Scheme: Teachers' version	Syllabus	Paper
	IGCSE – May/June 2012	0525	41

Proper nouns

Towns, place names and people's names do not gain Language marks.* However, specifically German spelt geographical references are awarded if correct.

e.g. Munich = 0; München = 1; Bavaria = 0; Bayern = 1; Frankreich = 1

Universal names e.g. Berlin, Bonn, etc. are not awarded.

Letter Etiquette

Allow the use of *Du* or *Sie* in informal and formal letters. In the case of inconsistencies in the body of the letter, reward only the most frequently used. If the letter is written in an inappropriate register award ticks as normal, but deduct 1 or 2 from Impression mark.

Reward an appropriate start of a letter with one tick for Language, e.g. the use of *Lieber Herr* or *Liebe Frau*, *Lieber Jens*, *Sehr geehrte Frau*, *Grüβ dich! Hallo!* ... etc. Multiple addressees (Lieber Herr ..., Liebe Frau ...) gain one tick only.

Similarly, reward an appropriate end of a letter with one tick for language, e.g. *Hochachtungsvoll, mit freundlichen Grüβen, Bis bald*.

If the letter has a series of valedictory phrases at the end, a maximum of 3 ticks can be given (one tick for each such phrase): e.g. *Ich hoffe bald von dir zu hören! Schreib bald!* etc.

NB: Do not reward 'letter etiquette' for Language when a letter is not required.

A VERBS

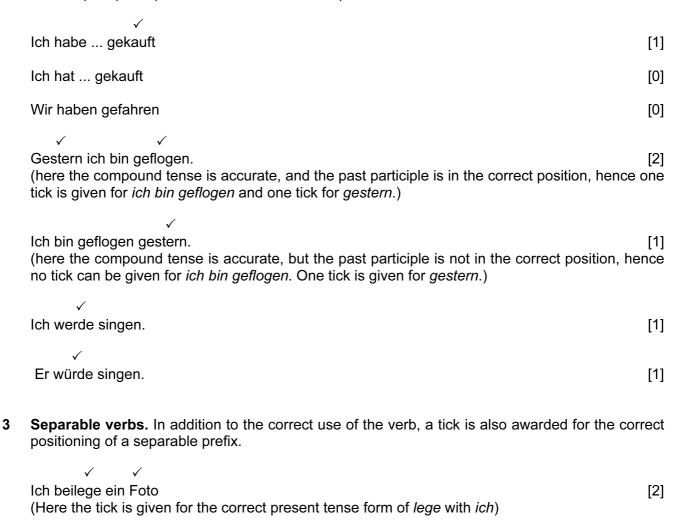
Subject/verb accord. The verb agrees with the number and person of the subject. Pronouns must be correct for the verb to gain credit (accept *lch* but deduct 1 for Impression). However, verbs are still awarded when nouns are misspelt or the gender is incorrect.



^{*} Months are not treated as proper nouns and are dealt with in section I.3

Page 11	Mark Scheme: Teachers' version	Syllabus	Paper
	IGCSE – May/June 2012	0525	41

2 Compound tenses. A tick is awarded when the auxiliary and past participle/infinitive are correct and the past participle/infinitive is in the correct position.



Ich lege ein Foto bei

(Here the tick is given for the correct present tense form of *lege* with *ich*. An additional tick is given for the correct positioning of *bei*)

[3]

✓ ✓
Ich habe mitgemacht [2]

(Here the tick is given for the compound tense - see Section 2 above. An additional tick is given for the correct positioning of mit)

Ich habe gemitmacht(1)
(Here the tick is given for the compound tense - see Section 2 above.)

Page 12	Mark Scheme: Teachers' version	Syllabus	Paper
	IGCSE – May/June 2012	0525	41
Imperatives.	A tick is awarded if correct.		
\checkmark			
Schreib!			[1
√ • • • • • • • • • • • • • • • • • • •			r
Schreibt!			[1
√ Schreiben Sie	!		[1
			•
Reflexives			
In addition to	the correct use of the verb, a tick is also award	led for the correct u	se of a reflexiv
pronoun.			
•			_
Ich wasche m	ich		[:
Infinitives			
	varded for an infinitive that is correctly spelt and correct infinitive may be credited, even when t	•	
	awarded for constructions using the infinitive (ulause). However, if zu is incorrectly added or on		
\checkmark	✓		
Ich kann gut s	pielen		[.
Wir möchte ko	√ ommen		[
	√ √		ι
Ich komme, ur			[3
√			
Ich kann spiel	en gut		[
√ √ Ohno oinon ∧	vgonblick zu vorlieren		г
	ugenblick zu verlieren		[
√ Ich versuche,	√ √ √ √ fit zu bleiben		[
-,			•

Ich möchte zu studieren

[1]

Page 13	Mark Scheme: Teachers' version	Syllabus	Paper
	IGCSE – May/June 2012	0525	41

7 Interrogatives

The interrogative is not credited unless there is also inversion. If inversion is used, the interrogative may be credited, whether or not an appropriate tense has been used.

✓ ✓ Wer bist du?	[2]
Wann du kommst?	[1]
✓ ✓ Kommst du?	[2]

B NOUNS

1 A singular noun (with its article/possessive, demonstrative adjective) is awarded one tick if the gender and case are correct. The noun must be spelt correctly including initial capital letter.



		IGCSE – May/June 2012	0525	41
	√ Er hilft seiner	· Mutter		[2]
	NB: One tick	is given for the noun where the article is correctly o	mitted.	
	√ √ Er ist Briefträ			[2]
	NB: If article	should be omitted but is given, no tick is credited		
	√ Er ist ein Brie	√ efträger		[1]
3		s: Award 2 ticks for the correct plural form (incle needed). No tick is awarded for a plural noun that		nder, case and
	√ √ Die Kinder so			[3]
	Die Kindern s	√ schlafen.		[1]
С	PRONOUNS			
		nouns are not awarded a tick, unless they corre	ctly refer back to	o a non-human
	√ Das ist mein	✓ ✓ ✓ ✓ Hund. Er ist dick.		[5]
	√ Das ist mein	✓ ✓ ✓ Hund. Es ist dick.		[4]
		✓ ✓ ✓ e Mutter. Sie ist alt.		[4]
	All other pror	nouns are awarded a tick.		
	✓ ✓ Ich sehe ihn.			[2]

Mark Scheme: Teachers' version

Syllabus

Paper

Page 14

Page 15	Mark Scheme: Teachers' version	Syllabus	Paper
	IGCSE – May/June 2012	0525	41

D ADJECTIVES

2

Die Katze ist kleine

An adjective is awarded one tick if it agrees with the gender, number and case of the noun and if it is spelt correctly. Gut is not credited [2] Der junge Mann [2] Ein junger Mann ✓ ✓ ✓ Er hilft der alten Frau [3] [2] letzte Woche jede Woche [2] (BUT NB: jeden Tag = common phrase and has one tick, see section I.5) nächstes Sommer [1] eine lange Geshichte [1] **✓ ✓ ✓** die kleinen Kinder [3] Predicative adjectives are awarded one tick, if correctly spelt. [3] Die Katze ist klein

[2]

Page 16	Mark Scheme: Teachers' version	Syllabus	Paper
	IGCSE – May/June 2012	0525	41

3 Comparisons and Superlatives. In comparisons, the adjective is treated as above, but there is an extra tick for the correct usage in the comparison. The superlative is treated as an adjective.

√ √ √ √ Ich bin jünger als du	[3]
✓ ✓ ✓ ✓ ✓ Du bist nicht so alt wie ich *	[4]
✓ ✓ ✓ Du bist nicht so alt wie mich.	[3]
√ √ Du bist so jung als ich	[2]
*ac wie is treated as a unit and gate 1 tiek	

^{*}so ... wie is treated as a unit and gets 1 tick

E PREPOSITIONS

1 An appropriate preposition is awarded a tick (though see exceptions to this below and in Section I: Miscellaneous Matters)

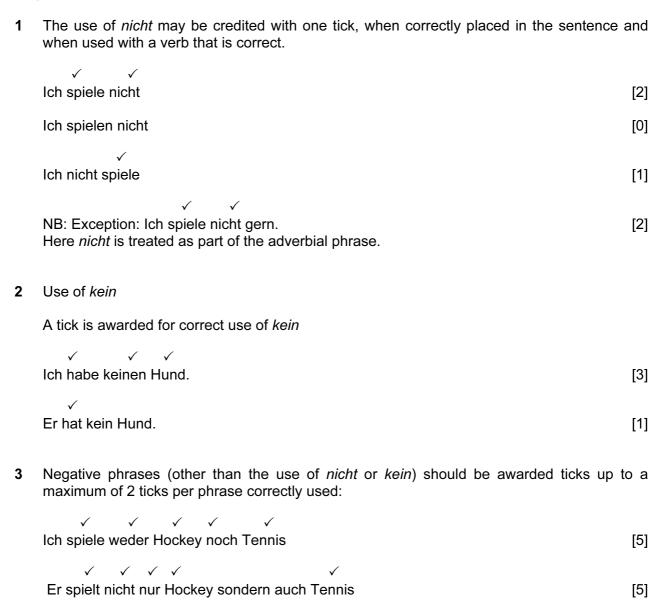
√ √ mit dem Bus	[2]
√ mit der Bus	[1]
√ auf dem Bus	[1]
√ √ √ √ mit den Bussen	[3]
√ √ √ √ √ mit den gelben Bussen	[4]
√ √ mit Hilfe	[2]
√ √ √ mit Freunden	[3]
√ √ √ für die Kinder	[3]
in Frankreich	[2]
in September	[1]
√√ im September	[2]

Page 17	Mark Scheme: Teachers' version	Syllabus	Paper
	IGCSE – May/June 2012	0525	41
NB: A few ve	ery common phrases that use prepositions will be s:	credited with one	e tick only. They
nach Hause			[1]
zu Hause			[1]
zu Fuß			[1]
zum Beispiel			[1]
zum Schluß			[1]
am Montag/a	ım Samstag, etc.		[1]
am Wochene	ende		[1]
am Abend/ar	m Morgen/am Tag		[1]
pro Woche/p	oro Monat etc.		[1]
in Ordnung			[1]
am liebsten/a	am besten/am meisten		[1]
ADVERBS			
Adverbial ph	rase/adverb is given a tick apart from sehr, gut.		
√ lch fahre sch	√ nell		[2]
√ Ich möchte b	√ √ itte ein Eis		[3]
√ Ich bin ziemli			[3]
√ ✓ Ich spiele ge			[2]
✓ ✓			ro.
Ich spiele nic Here <i>nicht</i> is	ht gern. treated as part of the adverbial phrase.		[2]
✓ ✓ ✓ Ich spiele am			[2]

F

Page 18	Mark Scheme: Teachers' version	Syllabus	Paper
	IGCSE – May/June 2012	0525	41

G Negatives



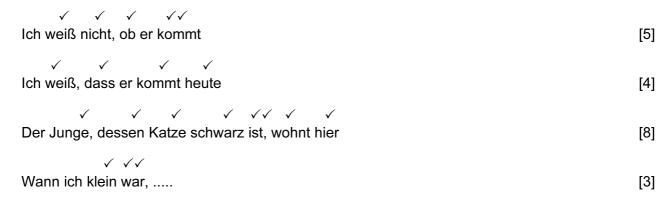
Page 19	Mark Scheme: Teachers' version	Syllabus	Paper
	IGCSE – May/June 2012	0525	41

H WORD ORDER

Conjunctions and relative pronouns

All conjunctions are awarded a tick apart from *und* and *aber*. Relative pronouns are awarded a tick.

In relative and subordinate clauses the verb gets an extra tick for correct positioning (only if the verb is correct). This tick for positioning may be awarded, even if an inappropriate subordinating conjunction has been chosen.



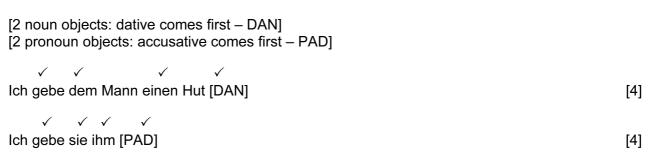
Inversion

Gains an extra tick, but only if syntax and spelling are correct:



Word Order with direct and indirect objects

An extra tick is given for correct ordering of direct/indirect objects, as follows:



Page 20	Mark Scheme: Teachers' version	Syllabus	Paper
	IGCSE – May/June 2012	0525	41
Time, manne	r, place		
An extra tick is	s awarded for the correct order of TMP		
7 II OXII G II OXII			
	√ TMP		
	\checkmark \checkmark \checkmark \checkmark		F
	littag schnell im Gasthaus ein Glas Bier		[9
	Clas Pior im Casthaus zu Mittag achnell		r
ich unke em c	Glas Bier im Gasthaus zu Mittag schnell		[8
MISCELLANE	OUS MATTERS		
00222			
Numbers			
No credit is ai	ven for the use of a number either as a figure or	written as a word	
_	-	writterr as a word.	
√ Ich habe vier ł			[:
√			·
Er ist 16 Jahre			[4
General amou	nts / numbers, e.g. etwas / viele / einige gain cr	edit for correct usage)
✓ ✓ ✓			
Einige Schule	n		[3
✓ ✓			
Etwas Schuler	ו		[:
Times			
Prepositions a	nd nouns credited as in sections E and B		
✓			
um 10 / zehn l	Jhr		[
✓			-
Es ist zwei Uh			[.
✓ ✓ ✓ um Viertel vor			г
	<u> 26</u> 1111		[
√ √ um halb zehn			[
um naib Zeill			L

Page 21	Mark Scheme: Teachers' version	Syllabus	Paper
	IGCSE – May/June 2012	0525	41
3 Dates			
	reated like nouns. Correct ordinals are credited (sitions and nouns credited as in sections E and B	either written out or	in abbreviated
√ √ den 12. Juni	√ √ / den zwölften Juni		[2]
√ √√ √ bis zum 10. √	Juni		[4]
	√ √√ √ bis zum elften Mai		[7]
4 Units and p	rices		
Correct units abbreviated	s of weight/length/money etc are credited with of form	one tick, whether w	ritten out or in
	√ ter 80 / ein Meter achtzig		[1]
	✓ ✓ ✓ ✓ Euro / sechs Euro 80 / sechs Euro achtzig		[1]
5 Interjections	s/Common phrases		
These are cr	edited individually with one tick		
	√ √ √ √ √ √ √ √ √ √ √ √ √ √ √ √ √ √ √	en Dank	[1]
√ ein bisschen	√ /ein paar		[1]
√ nach Hause/	√ √ √ zu Hause/zu Fuß/am Samstag/am Wochenende/a	√ √ am Abend/am Tag	[1]
	√ √ √ pro Monat/pro Woche/jeden Tag		[1]
√ zum Beispiel	√ /zum Schluß		[1]
	√ √ √ √ m liebsten/in Ordnung/am meisten		[1]

BUT: Ja/Nein - no tick given

Page 22	Mark Scheme: Teachers' version	Syllabus	Paper
	IGCSE – May/June 2012	0525	41

6 Greetings/Expletives

These are credited individually with one tick:								
\checkmark	\checkmark	\checkmark	\checkmark	\checkmark	\checkmark			
Guten T	ag!/Hallo!/A	uf Wiederseh	en!/Tschüß/N	lein Go	tt!/Gott sei Dank!	[1]		

7 Proverbs

A maximum of 2 ticks may be awarded for a proverb that is appropriately expressed(2)

TOLERANCES

- 1 No credit is usually given to the occasional correctly spelt item in a sequence which makes no sense in German. However, recognisable discrete items such as *mein Vater* may be rewarded in such a context.
- When the gender of the writer is variable, tick only the most frequent. Always accept the declared gender of the writer and ignore the name on the front of the script and/or at the end of a letter or article.
- 3 When the 140th word cuts a marking unit, give credit where possible: *Er hat* || *gemacht*. Record a tick for *er hat* even though the writer's intention was to form a perfect tense.
- 4 In the case of immediate repetition of an identical item, such as 'Danke, Danke' or 'Hilfe! Hilfe!', reward the first instance

Page 23	Mark Scheme: Teachers' version	Syllabus	Paper
	IGCSE – May/June 2012	0525	41

Conversion Table

Number of ticks Maximum 60	Mark out of 15 (for Accuracy of Language)	Pro rata (General Impression)* Max 5	
60+	15	5	
55–59	14	5	
51–54	13	4	
48–50	12	4	
45–47	11	4	
42–44	10	3	
38–41	9	3	
34–37	8	3	
30–33	7	2	
26–29	6	2	
22–25	5	2	
19–21	4	1	
15–18	3	1	
11–14	2	0	
7–10	1	0	
0–6	0	0	

NB: IMPRESSION MARK

Please note that the Impression Mark should be adjusted up where this is justified by positive qualities, such as unusually good vocabulary or ambitious use of language, or adjusted down where this is justified by negative qualities, such as excessive repetition or, in the case of a letter, by the use of an inappropriate register (e.g. Du instead of Sie in a formal letter), or repeated use of incorrect verb forms (e.g. the use of the infinitive in place of a finite verb), etc.